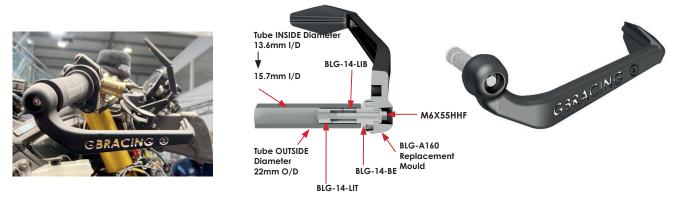
BRAKE LEVER GUARDS FOR AFTERMARKET BARS



BRAKE LEVER GUARD WITH 14mm INSERT (Fits tube inside diameters from 13.6mm to 15.7mm) PART NO. BLG-14-A160-GBR

- 1 Remove existing bar end and replace with supplied bar end.
- 2 Tighten bolt until the lever protector is tight and does not move up or down under normal pressure.
- 3 Do not ride if you are unsure if it is tight enough and always get a trained technician to confirm.
- <u>Please note:</u> We recommend to use a medium thread lock (not supplied) for correct operation.



BRAKE LEVER GUARD WITH 16mm INSERT (Fits tube inside diameters from 15.8mm to 17.9mm) PART NO. BLG-16-A160-GBR

- 1 Remove existing bar end and replace with supplied bar end.
- 2 Tighten bolt until the lever protector is tight and does not move up or down under normal pressure.

3 Do not ride if you are unsure if it is tight enough and always get a trained technician to confirm. <u>Please note:</u> We recommend to use a medium thread lock (not supplied) for correct operation.

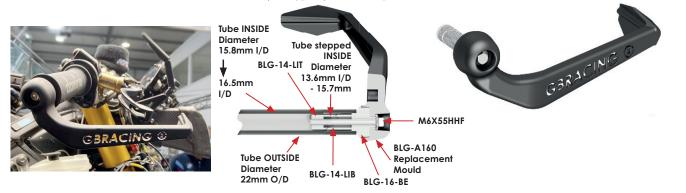


BRAKE LEVER GUARD WITH 16mm BAR END WITH A 14mm INSERT PART NO. BLG-16-14-A160-GBR

(Fits tube inside diameters from 15.8mm to 16.5mm with a smaller stepped internal diameter of 13.6-15.7mm)

- 1 Remove existing bar end and replace with supplied bar end.
- 2 Tighten bolt until the lever protector is tight and does not move up or down under normal pressure.
- 3 Do not ride if you are unsure if it is tight enough and always get a trained technician to confirm.

Please note: We recommend to use a medium thread lock (not supplied) for correct operation.

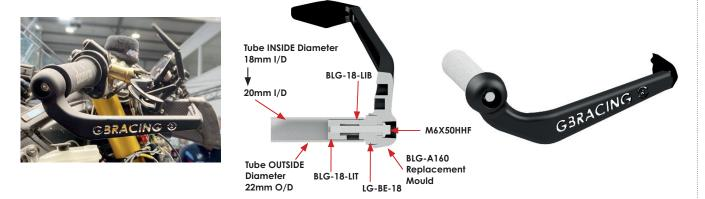




BRAKE LEVER GUARD WITH 18mm INSERT (Fits tube inside diameters from 18mm to 20mm) PART NO. BLG-18-A160-GBR

- 1 Remove existing bar end and replace with supplied bar end.
- 2 Tighten bolt until the lever protector is tight and does not move up or down under normal pressure.
- 3 Do not ride if you are unsure if it is tight enough and always get a trained technician to confirm.

Please note: Please note: We recommend to use a medium thread lock (not supplied) for correct operation..



BRAKE LEVER GUARD, A160 MOULDED REPLACEMENT PART ONLY PART NO. BLG-A160

This is to be used with the GBRacing bar end and insert

- 1 Remove existing bar end and replace with supplied bar end.
- 2 Tighten bolt until the lever protector is tight and does not move up or down under normal pressure.
- 3 Do not ride if you are unsure if it is tight enough and always get a trained technician to confirm.



BRAKE LEVER GUARD, A140 MOULDED REPLACEMENT PART ONLY PART NO. BLG-A140

This is to be used with the GBRacing bar end and insert

- 1 Remove existing bar end and replace with supplied bar end.
- 2 Tighten bolt until the lever protector is tight and does not move up or down under normal pressure.
- 3 Do not ride if you are unsure if it is tight enough and always get a trained technician to confirm.



www.GBRacing.eu